Switch to more reliable, productive and sustainable printing







Delivering the three pillars of great printing

The WorkForce Enterprise AM-C series delivers up-to-the-minute printing capabilities for the modern office. With an innovative compact design, modular configuration and low energy consumption – along with a host of technical innovations - it delivers on all three of Epson's core pillars of printing.



Sustainability

Epson Heat-Free Printing Technology is incorporated in to the Workforce Enterprise AM-C Series, offering measurable eco-performance, which saves energy, reduces consumption and lowers operating costs. Fewer consumables and reduced maintenance requirements also mean your customers save on resources.



Reliability

Using fewer consumables, the WorkForce Enterprise AM-C series printers require less maintenance and intervention. meaning reduced downtime and increased ease of use.



Productivity

With print speeds of 40, 50 and 60 pages per minute covering all of your document needs, Epson's Heat-Free Printing Technology means efficient, productive printing, especially after the machine has been in sleep mode.



More secure than ever before

The WorkForce Enterprise AM-C series printers offer enhanced features to make your printing more secure than ever before. These include:





Data protection

HDD encryption, HDD safe data erasure, Trusted Platform Module (TPM) and password encryption





Authentication printing, authentication scanning and job logging



Communication protection IPsec, SNMPv3 and new TLS1.3







Device protection

Firmware signature verification, secure boot and new malware runtime intrusion detection

Access control

User authentication, function restrictions and audit logs



For additional physical security, you can add optional cassette locks to protect the paper cassettes when your printers are used in public spaces.

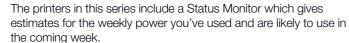
A new standard through innovation

The WorkForce Enterprise AM-C series printers don't just match the performance of other printers in their class. Thanks to a range of technical innovations, they set a new standard for you.



Amongst the most compact MFDs in their class See what power you're using

By raising the transport belt vertically to move the ink system and minimising space around the paper cassette, the WorkForce Enterprise AM-C series printers are more compact than previous models.



Black Colour High comp Black Colour Default Black Colour 0 500 1,000 1,500 2,000 2500 3,000 File size (Kbyte) 300 dpi 200 dpi

Superior image quality

Beautiful high-resolution output ($600 \times 2,400$ dpi) results in outstanding print quality, particularly with text laid over imagery, thanks to Epson 'edge smoothing technology', that means no speed reduction at 2,400 dpi and less ink usage.

More compact PDFs

The WorkForce Enterprise AM-C series printers include highcompression PDF capability. This means they can create PDFs files that are up to 83% smaller than the default PDF setting.

Market-leading ink system

Key to the compact design of this series, the Workforce Enterprise AM-C printers feature an innovative ink system, which improves output quality and reliability even further.

Easier to service

Faster cleaning cycles

Faster initialisation

Ink cartridges easy to recycle

Maintenance box

The WorkForce Enterprise AM-C series printers have a moisturising liquid tank, to prevent the printhead from drying, improving the economy of the ink system.









Enhanced graphical user interface

A new user interface with a 10.1" touchscreen makes for easier use, providing more customisation, simpler operation and more efficient workflows.

Customisable icons

Including three preset sizes, your choice of arrangement and the ability to customise the background.



Small icons



Large icons



Large and small icons



New user presets

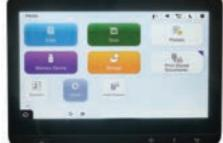
Offering you one-touch operation, easy print or scan from the home screen and efficient copying and scanning workflows.



Change wallpaper

Change wallpaper via settings to easily add your own background.





See all your options

The 'Useful Features' function means you can see new and optional functionality, along with brief descriptions of each.







Smart Panel app

To help you understand and operate the GUI more easily, the printers are compatible with the Epson Smart Panel app, allowing you to control things from your phone or tablet.



The benefits of Heat-Free Printing Technology



ל€ך

000

Save time with consistent high-speed printing

Heat-Free Printing Technology requires no heat to warm up when it is switched on or awoken from sleep. This means printing starts immediately.

Less power consumption saves energy and money

Heat-Free Printing Technology uses less power because it does not use heat to warm up. As inkjets have no fuse unit to heat, this results in significantly less energy consumption.

Fewer replacement parts, lower environmental impact

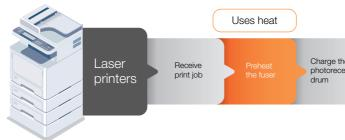
Laser printers typically have more consumables and require periodic replacement of the drum, transfer belt and fuser in many cases. Thanks to Heat-Free Printing Technology, our inkjet printers use fewer parts that need replacing.

Less intervention increases productivity

The Heat-Free structure of Epson inkjet printers means that there are fewer parts that can fail, which reduces the amount of intervention required.

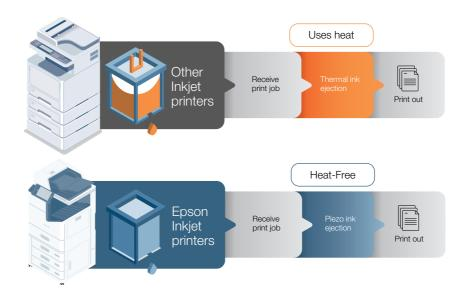
Laser printing process

Typically this is a complex process involving separate stages. It requires preheating the fuser, and again uses heat to fuse the toner to the paper.



Ink printing process

This method is comprised of only three stages to achieve a printout.





accounts for 1 0 0/ of energy consumed in an office*

Office equipment



Help your customers save on energy with Heat-Free Printing Technology

* Report by the Energy Efficiency Council 2020, Determining office tenancies energy end use (draft report submitted to the Commonwealth Government in November 2020).



			Us	es heat	
he eptor Laser exposure	Development	Toner transfer		Fusing	Print out

Solutions that add value, streamline processes and increase workflow

Fleet management



Epson Device Admin

Allows users to control, analyse and manage their printer fleet centrally from one intuitive interface, designed to increase productivity, reduce costs and ensure maximum security.

Workflow and security



Epson Print Admin (EPA)

EPA is a server-based solution that creates a secure printing, scanning and copying environment through user-authentication with card readers, logins/passwords and PIN codes. It also offers additional features such as 'scan and send to me' (email and folder), employee-education notifications and enhanced administrative tools that provide welcome boosts to productivity, environmental goals and efficiency.



Epson Print Admin Serverless (EPA Serverless)

Enables business customers to seamlessly integrate the WorkForce Enterprise series into their security and compliancy rules and regulations without the burden of maintaining a server system.



Document Capture Pro

Document Capture Pro (DCP) enables individuals to scan, save and share information around the business easily. Advanced features for naming, separating and routing documents makes scanning easy - and logical. Save and send files in common formats and create simple job profiles for one-touch push scanning.

Scan to standard destinations such as email, folder and FTP or upload your scanned documents to popular cloud systems.

Direct Scan to Word, Excel, PowerPoint is available as option.

Mobile and cloud printing



Mobile and cloud printing

Epson's mobile and cloud printing services allow users to print and scan from their smartphone and tablet - in the office and on the go.

Remote Service and Support



Epson Remote Services (ERS)

Reduce service costs using our cloud-based device monitoring and management system that delivers advanced remote diagnostics. Secure and easy to integrate, increase customer satisfaction by enabling faster response times, fewer on-site visits and higher first fix rates. Track and monitor device usage, and minimise printer downtime

ERS embedded agent



Benefit from the added value of ERS in combination with the embedded agent on the WorkForce Enterprise AM-C series - AM-C6000, AM-C5000 and AM-C4000, for a seamless setup and use.

Third party integration





Users gain complete control of their printing operations via a web-based application that allows them to adapt their printer to meet specific and changing business requirements, as enterprise IT systems evolve. Third party ISV solutions are compatible with Epson Open Platform devices.

Open Platform Compatibility





Please get in touch with your Epson local representative for a full list of third party solutions compatible with Epson devices.

Increase Productivity and Enhance Security

Partnering with Independent Software Vendors reinforces Epson's commitment to providing worldclass enterprise-ready solutions that enable organisations to increase productivity and enhance document security as well as support local market development with regional partners.



All the options you want

You can configure the printers to match the precise needs of your business, with a range of optional functionality, including:









EpsonNet Ethernet ports One Ethernet port is available by default, with up to two available

Super G3/G3

Allowing up to three fax lines

fax board

to be installed



Expansion board P1 Offering an additional CPU, needed for the embedded OCR

Cassette locks

public spaces

To protect the paper cassettes

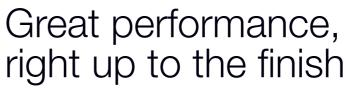
when your printers are used in



HDD P1 One HDD is available by default, with a second available for enhanced data-loss protection



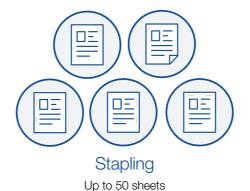
Inner fax tray Capacity of up to 100 sheets



The quality extends way beyond the hardware with these printers, with versatile finishing capabilities once your printing is complete.

A quiet, heat-free staple or booklet finishing unit delivers corner stapling for up to 50 sheets, and can output either 3,000 sheets (booklet) or 4,000 sheets (staple). Supporting offset stacking, the booklet finisher can also produce up to 20 saddle-stitched sheets, and 3 half-fold or tri-fold sheets.

The inner finisher is capable of stacking, shifting and stapling your documents in 3 different positions, and supports optional 2- or 4-hole punch.





Saddle-stitch (up to 20 sheets)





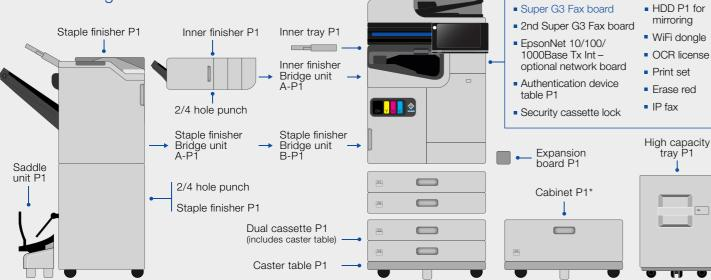
Staple finisher



Authentication table

The card reader can be inserted into the panel below the user interface so that third party card readers can be added. Alternatively you can add a device table.

Modular configuration



*Cabinet P1 cannot be installed with staple finisher, saddle unit, or high capacity tray.



Hole-punch unit 2 or 4 holes

Booklet finisher



Half-fold (up to 3 sheets)



Offset stacking



Tri-/C-fold (up to 3 sheets)

Inner finisher

The flexibility to work your way



Main unit + Staple finisher + Saddle unit + high capacity tray (HCT)



Main unit + Inner finisher



Main unit + Staple finisher + Puncher



Main unit + Dual cassette



Main unit + Inner finisher + Puncher



Main Unit + Caster



		AM-C6000		
	Functions	A3 multifunction up to 4-in-1 device ¹		
	First page out print ²	4.5 sec Mono / Colour		
	Print speed (ISO) ³	60 ppm Mono / Colour		
	Print resolution	600 × 2,400 dpi		
	PCL & PostScript compatible	Yes		
	Print from USB	Yes (PDF / TIFF / JPEG)		
	Scan speed (ISO)	60 ipm (simplex) 120 ipm (duplex)		
	Scan resolution (Maximum)	600 × 1,200 dpi		
	Scan Functions	Email, FTP, Network folders, Computer (Epson Document Capture Pro), Microsoft SharePoint® with Epson Document Capture Pro option, USB Memory Device		
	Copy speed (ISO) ⁴	60 ipm Mono / Colour		
	Zoom ratio	25-400%		
	Copy resolution	600 × 1,200 dpi		
	Fax transmission speed ¹	Up to 33.6 Kbps		
	Fax memory	6 MB / 550 pages		
	Mobile and cloud printing	Epson Smart Panel, Email Print, Remote Print Driver, Scan-to-Cloud		
	Epson Solution compatibility	Epson Print Admin, Epson Print Admin Serverless, Epson Open Platform, Document Capture Pro, Document Capture Pro Server, Epson Remote Services, ERS embedded agent, Epson Device Admin		
	Interfaces	Wired Network (10BaseT / 100Base-TX / 1000-Base-T), Wireless Network, USB (USB 3.2 Gen 1x1 Type B, USB 2.0 Type A, Internal USB 2.0 Type A for Card Reader)		
	Plain paper size	A3, A4, A5, B6, B5, B4, Letter, Executive, C5 (Envelope), User defined		
	Paper capacity	Standard: 1,150 sheets (500 sheets per tray + 150 MP Tray) Max: 5,150 sheets		
	LCD display	25.7 cm colour touch-screen		
	Power consumption Operating / Ready / Sleep / Power Off	115 Watt (standalone copying, ISO/IEC 24712 pattern), 1 Watt (sleep mode), 46 Watt (Ready), 0.1 Watt (Power off), TEC 0.25 kWh/week		
	Dimensions (W \times D \times H) $^{\scriptscriptstyle 5}$	555 × 620 × 963 mm		
	Weight ⁵	99.4 kg		

Optional finisher

		Inner finisher	Staple finisher	Booklet finisher	Remarks
Stackable number	Upper	_	200 sheets	-	80 gsm Exclusively for FAX
	Main	500 sheets	Max 4,000 sheets (A4, 1 sided/2 sided)	Max 3,000 sheets (A4, 1 sided/2 sided)	80 gsm Length: Up to A4 SEF
		JUU SHEELS	Max 1,500 sheets (A3, 1 sided/2 sided)	Max 1,500 sheets (A3, 1 sided/2 sided)	80 gsm Longer than A4 SEF
	Lower	-	Saddle stitching: 20 sheets (60-90 gsm) / 10 sheets (91-105 gsm)	-	
Staple number		50 sheets	Max 50 sheets	-	60 – 90 gsm Length : Up to A4 SEF
Staple position		3	3	-	Right & Left corner, 2 points
Folding				Center folding: 3 sheets (60 – 90 gsm) / 1 sheet (91 – 105 gsm)	
				Tri-folding: 3 sheets (60 – 90 gsm) / 1 sheet (91 – 105 gsm)	

 Fax optional at an additional cost
Time between receiving the print data to the complete exit of the first page
The productivity has been determined in accordance with ISO 24734, using default settings. The average of ESAT from the office category test.
The productivity has been determined in accordance with IEEE/ISO 24735 (ESAT) and IEEE/ISO 29183 (sESAT), using default settings. The average from the office category test. 5 Main unit only

Product variations key: N – Network Connectivity W – Wireless Connectivity F – Fax D – Duplex T – Includes optional paper tray

agent, Epson Device Admin Wired Network (10BaseT / 100Base-TX / 1000-Base-T), Wireless Network, USB (USB 3.2 Gen 1x1 Type B, USB 2.0 Type A, Internal USB 2.0 Type A for Card Reader) A3, A4, A5, B6, B5, B4, Letter, Executive, C5 (Envelope), User defined

AM-C5000

A3 multifunction up to 4-in-1 device¹

5.1 sec Mono / Colour

50 ppm Mono / Colour

600 × 2,400 dpi

Yes

Yes (PDF / TIFF / JPEG)

60 ipm (simplex) 120 ipm (duplex)

600 × 1,200 dpi

Email, FTP, Network folders, Computer

(Epson Document Capture Pro), Microsoft

SharePoint[®] with Epson Document Capture Pro option, USB Memory Device

50 ipm Mono / Colour

25 - 400%

600 × 1,200 dpi

Up to 33.6 Kbps

6 MB / 550 pages Epson Smart Panel, Email Print, Remote Print

Driver, Scan-to-Cloud

Epson Print Admin, Epson Print Admin

Serverless, Epson Open Platform, Document

Capture Pro, Document Capture Pro Server,

Standard: 1,150 sheets (500 sheets per tray + 150 MP Tray) Max: 5,150 sheets

25.7 cm colour touch-screen

115 Watt (standalone copying, ISO/IEC 24712 pattern), 1 Watt (sleep mode), 46 Watt (Ready), 0.1 Watt (Power off), TEC 0.23 kWh/week

555 × 620 × 963 mm

99.4 kg

AM-C4000

A3 multifunction up to 4-in-1 device¹

6 sec Mono / Colour

40 ppm Mono / Colour

600 × 2,400 dpi

Yes

Yes (PDF / TIFF / JPEG)

60 ipm (simplex) 120 ipm (duplex)

600 × 1,200 dpi

Email, FTP, Network folders, Computer (Epson Document Capture Pro), Microsoft SharePoint[®] with Epson Document Capture Pro option, USB Memory Device

40 ipm Mono / Colour

25 - 400%

600 × 1,200 dpi

Up to 33.6 Kbps

6 MB / 550 pages

Epson Smart Panel, Email Print, Remote Print Driver. Scan-to-Cloud

Epson Print Admin, Epson Print Admin Serverless, Epson Open Platform, Document Capture Pro, Document Capture Pro Server, Epson Remote Services, ERS embedded agent, Epson Device Admin

Wired Network (10BaseT / 100Base-TX / 1000-Base-T), Wireless Network, USB (USB 3.2 Gen 1x1 Type B, USB 2.0 Type A, Internal USB 2.0 Type A for Card Reader)

A3, A4, A5, B6, B5, B4, Letter, Executive, C5 (Envelope), User defined Standard: 1,150 sheets

(500 sheets per tray + 150 MP Tray) Max: 5,150 sheets

25.7 cm colour touch-screen

110 Watt (standalone copying, ISO/IEC 24712 pattern), 1 Watt (sleep mode), 46 Watt (Ready), 0.1 Watt (Power off), TEC 0.22 kWh/week

555 × 620 × 963 mm

99.4 kg



Brisbane Business Equipment

Unit 1, 747 Fairfield Road, Yerrongpilly 4105 **Ph (07) 32559500**

email: sales@bbe.net.au

V1.0 February 2023.

